

The **Aerofresh 180** heat recovery system provides maximum comfort and healthier living spaces in buildings with high ventilation requirements. It uses a highly efficient counter-flow heat exchanger with up to 88% efficiency.



Centralised Heat Recovery for Restricted Spaces

The Aerofresh 180 is a compact, energy efficient heat recovery ventilation system that is well suited to horizontal ceiling or false-ceiling mounted installations.

Aerofresh provides a healthier, well ventilated indoor space with simple and quiet operation. It recovers thermal energy from the exhausted air of wet rooms such as kitchens and bathrooms that would otherwise be lost. This heat is then transferred to the fresh, filtered supply air drawn in from outside.

It is achieved by using a highly efficient counter-flow heat exchanger with up to 88% efficiency.

European Made



Heat Exchanger



Energy Saver



Quiet Operation



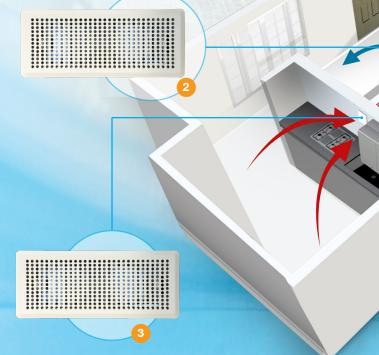
Features

- Well suited to shallow ceiling voids with a minimum height of 269mm
- Boost function enables rapid extraction of increased moisture or pollutant levels
- Automatic bypass for free cooling during the summer season
- Anti-frost protection to prevent frost build-up
- EC motor for increased energy efficiency and stepless speed control
- Long lasting powder coated galvanised sheet metal construction
- Can be connected to a BMS via Modbus RTU for easy system control and monitoring
- Complies with European ErP Directive, Regulations 1253/2014 – 1254/2014 (HRV performance standards)
- Accepts inputs from IAQ sensors and has outputs to drive post heating and dehumidification 3rd party products



Aerofresh 180 HRV System

- Semi-rigid circular ducting
- Air inlet (Grilles in white or silver)
- Air extract (Grilles in white or silver)
- 4 Silencer/Manifold
- 5 Aerofresh 180
- 6 Insulated ducting







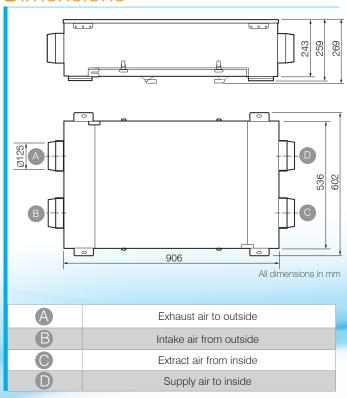
Specifications

Weight		20 kg	
Ducting		4 X 125mm spigots	
Condensate Connection		16mm (for tube connection)	
Construction	Internal body	EPP (Polypropylene)	
	Unit housing	Painted galvanised sheet metal	
Voltage		220-240 V	
Fan motor		EC	
Filters		Extract - G4 Supply -G4	

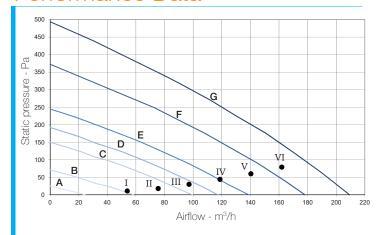
Sound Data

Sound Levels (dBA) @ 3m							
Operating Speed	40%	60%	80%	100%			
Intake	24	34	41	45			
Supply	21	30	37	41			
Extract	21	30	37	41			
Exhaust	26	34	40	44			
Breakout	21	29	37	41			

Dimensions



Performance Data



Curve	Speed %	W max	m³/h max
A (min)	20	10	24
В	35	15	58
С	53	28	100
D	60	36	117
Е	70	47	139
F	85	77	178
G (max)	100	105	209

Working point	W	m³/h	SPI (W/m³/h)	ηt % ⁽¹⁾
	15.2	54	0.28	88
	23.7	76	0.31	86
III	32.8	97	0.34	84
IV	43.5	119	0.37	82
V	61.4	140	0.44	80
VI	81.3	162	0.50	79

⁽¹⁾ Thermal efficiency of the unit





Fantech Pty. Ltd.

(+61 3) 9554 7845 Victoria: (02) 8811 0400 New South Wales: (08) 8294 0530 South Australia: Northern Territory: (08) 8947 0447 (07) 3299 9888 Queensland: Western Australia: (08) 9209 4999 (02) 6280 5511 A.C.T. New Zealand: (09) 444 6266

www.mvhr.co.nz www.energyrecovery.com.au in f You lube

For sales enquiries contact:



Specifications and design subject to change without notice.